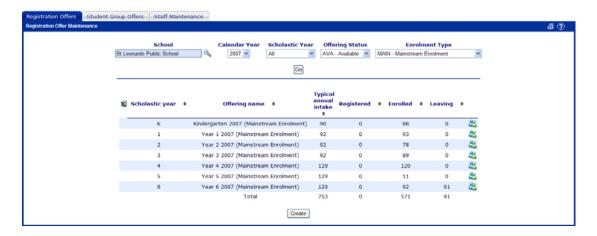
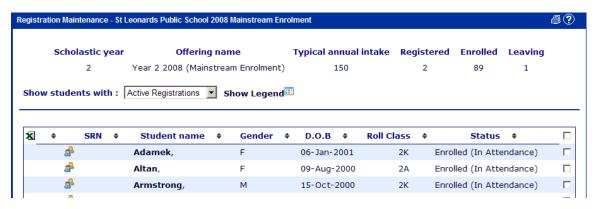
How to Show students with status Left

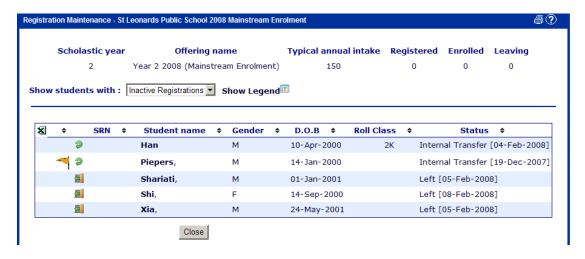
Go to Place Management and then click the Registration offer tab



Click the alongside the students belongs to.



Change **Show students with: Active Registration to Inactive Registration** to enable system to display the students with status left.





Click 🛣 to download the students

Click the Close button to return to Place Management window